
HARDWOOD

KITCHENS

The Expert Craftsmanship of Hardwood Kitchens and Bath Cabinets make them a wise choice for homeowners who value the quality and durability of American manufactured, semi-custom cabinets and for dealers and builders who want professional service and value.



Hardwood Kitchens, LLC Cabinet Specifications, Options & Pricing Guide.

This guide is designed to be a quick reference for finding the cabinets you want to order by defining the detailed specifications and dimensions of your wall, base and vanity cabinets as well as accessories, finishing specifications and suggested retail pricing.

If you need further clarification, please contact the Hardwood Kitchens customer satisfaction team.

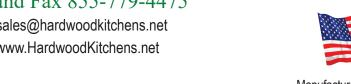
Phone and Fax 855-779-4475

Email: sales@hardwoodkitchens.net Visit: www.HardwoodKitchens.net

Quality

Kitchen & Bath

Cabinets



All images and content of this book are Copyright © 2017 by Hardwood Kitchens, LLC. You should not disseminate, distribute or copy any images or written content of this book.



Wood Species



Maple: a light colored hardwood, Maple has a close,

fine, uniform texture that is generally straight-grained. This is a very durable hardwood and will take any color stain or paint well. Oak: has a reddish cast and is a very hard wood with a mostly straight open grain. This is an extremely durable, great wear-resistance hardwood that stains well to a beautiful finish.

Cherry: has beautiful reddish brown to deep red color with lighter streaks of sapwood. Cherry has a fine uniform, straight grain, satiny smooth texture, the beauty of this hardwood and accompanying even grain has been a favorite choice of customers for centuries.

Creating a Kitchen

♦ 1. Choose your style. Select the door and drawer style you prefer for the look you want. Options include: Square, Arch, and Cathedral in Flat Panel, Raised Panel and Beadboard styles.

♦ 2. Layout your

kitchen. Make your space beautiful and functional with base, wall, pantry, corner and utility cabinets. Plan the best arrangement for your lifestyle.

♦ 3. Select an island. Solid wood kitchen islands come in six designer styles for a welcome addition to your kitchen for work space, storage and seating.

- ♦ 4. Add glass. Enhance your cabinets with glass to show off your cherished objects.
- ♦ 5. Add space saving storage and accessories. Convenient accessories make your working kitchen even better.
- ♦ 6. Select a wood species. See the wood species descriptions below and choose from Maple, Oak or Cherry.
- ♦ 7. Select the finish. Warm stains, paints and specialty finishes add to the personality of your kitchen.

Choose from our selection of 26 finishes including stain, paint & glazes or get your cabinets unfinished to customize yourself.

Cabinet Grades



All Wood: Our highest quality all wood cabinets. Solid wood face frames and doors



Furniture Board: Quality furniture board case cabinets. Solid wood face frames and doors.
Only available for special quantity orders.

Hardwood Kitchens, LLC

Contact Information

Phone: 855-779-4475 Fax: 855-779-4475

Email: info@hardwoodkitchens.net Website: www.HardwoodKitchens.net



Limited Lifetime Warranty

Hardwood Kitchens, LLC warrants to the original consumer purchaser that the cabinetry will be free from defects in material and workmanship under normal use for the lifetime of the original purchaser. This warranty only applies to Hardwood Kitchens, LLC cabinets or related products purchased through a current authorized Hardwood Kitchens, LLC dealer. This warranty is in lieu of all other implied or expressed warranties.

Hardwood Kitchens, LLC may elect to repair or replace any defective Hardwood Kitchens, LLC product covered by this warranty. The warranty does not cover defects caused by misuse, abuse, negligence, alterations, environmental conditions, exposure to extremes in temperature or humidity, improper installation, storage and handling, shipping damage caused by the freight company; nor any labor expenses or incidental or consequential damages. This warranty does not cover natural variations in wood including distinctive grain patterns, variations in color and variations in texture. This warranty does not apply to unfinished products.

Hardwood Kitchens, LLC may change design, specifications and materials as conditions require and improvements are developed, but we have no obligation to incorporate such changes into products that were previously manufactured. Hardwood Kitchens, LLC reserves the right to make material and specification changes to Hardwood Kitchens, LLC products without prior notification. Material and specification changes are not valid reasons for a warranty claim.

To file a warranty claim, first contact your current authorized Hardwood Kitchens, LLC cabinet dealer who will arrange for inspection of the cabinet. An original dated sales receipt as proof of purchase is required to obtain benefits from this warranty. Only written warranty claims will be accepted.

Hardwood Kitchens, LLC www.HardwoodKitchens.net

© 2017 Hardwood Kitchens, LLC All rights reserved.

All images and content of this book are Copyright © 2017 by Hardwood Kitchens, LLC You should not disseminate, distribute or copy any images or written content of this book. Please notify Hardwood Kitchens, LLC for permission if you desire to use images or content for your business promotions.





CONTENTS

General Information	39" High Wall Cabinets62	Kitchen Islands
	39" High Wall Cabinets with Drawer62	
Wood Species	39" High Wall Cabinets63	Shaker Kitchen Island
Creating a Kitchen	39" High Stacked Door Wall Cabinets64	Cottage Kitchen Islands
Cabinet Grades	39" High Wall Cabinets65	Vintage Kitchen Island
Hardwood Kitchens, LLC4	39" High Island Wall Cabinets67	Fluted Kitchen Island
Kitchen Layout Guides6	39" Blind Corner Wall Cabinets68	Country Kitchen Island 143
Take Measurements7	39" Butt Door Wall Cabinets69	Dethus am Cabinata
Door Hinges & Door Overlays8	39" High Wall Lazy Susan Cabinets70	Bathroom Cabinets
Drawer Options9	39" High Corner Cabinet70	Bathroom Vanity Cabinets 146
Daniel Of Lan	39" Easy Reach Comer Wall Cabinets71	Narrow Vanity Cabinets 148
Door Styles	42" High Wall Cabinets72	Narrow Vanity Cabinets
Winthrop Flat Panel10	42" Island Wall Cabinets75	Stacked Vanities
Windsor Reversed Raised Panel11	42" High Stacked Wall Cabinets76	Drawer & Hamper Vanity Cabinets 156
	42" High Wall Cabinets with Drawer77	Linen Cabinets
Lynfield Flat Panel 12	42" Blind Corner Wall Cabinets78	Lineir Cabinets
Cameron Flat Panel	42" Butt Door Wall Cabinets79	Medicine Cabinets
Middleton Flat Panel14	42" Lazy Susan Corner Wall Cabinets80	Medicine Capinets
Saybrook Flat Panel	42" High Corner Cabinet80	Medicine Cabinets
Stratton Flat Panel16	42" Easy Reach Corner Wall Cabinets81	Mirrors
Bershire Flat Panel17	Angled Wall Cabinets82	101
Newton Flat Panel18	Angled End Wall Cabinets82	Designer Vanities
Dartmouth Beadboard19	Pantry Pullout Wall Cabinets83	•
Albany Panel & MDF20	Spice Pullout Wall Cabinets83	Hampshire Designer Vanities 166
Claremont Flat Panel21	Microwave Wall Cabinets84	Cottage Designer Vanities 168
Lycoming Flat Panel22	Microwave Wall Cabinets85	Shaker Designer Vanities 170
Rockport Flat Panel23	Wine Cubby Cabinets86	Vintage Designer Vanities
Bellingham Raised Panel24	ville Cubby Cabillets00	Fluted Designer Vanities 174
Door Style Pricing Summary25	Page Cobinete	
		_
Oalainat Outlana Outla	Base Cabinets	Strips & End Panels
Cabinet Options Guide	Base Cabinets87	Strips & End Panels
•		Trim 175
Cabinet Height Dimensions26	Base Cabinets87	Trim
Cabinet Height Dimensions	Base Cabinets	Trim
Cabinet Height Dimensions	Base Cabinets	Trim 175 Base Moulding 177 Crown Moulding 176 Cove Moulding & Toe Kick 178
Cabinet Height Dimensions	Base Cabinets 87 Base Island Cabinets 93 Butt Door Base Cabinets 94 Base Comer Cabinets 95	Trim 175 Base Moulding 177 Crown Moulding 176 Cove Moulding & Toe Kick 178 Classic & Mission Valances 179
Cabinet Height Dimensions	Base Cabinets 87 Base Island Cabinets 93 Butt Door Base Cabinets 94 Base Corner Cabinets 95 Lazy Susan Base Cabinets 96	Trim 175 Base Moulding 177 Crown Moulding 176 Cove Moulding & Toe Kick 178 Classic & Mission Valances 179 Scalloped, Straight & Arched Valances 180
Cabinet Height Dimensions	Base Cabinets 87 Base Island Cabinets 93 Butt Door Base Cabinets 94 Base Corner Cabinets 95 Lazy Susan Base Cabinets 96 Super Susan Base Cabinets 97	Trim 175 Base Moulding 177 Crown Moulding 176 Cove Moulding & Toe Kick 178 Classic & Mission Valances 179 Scalloped, Straight & Arched Valances 180 Filler Strips 181
Cabinet Height Dimensions	Base Cabinets 87 Base Island Cabinets 93 Butt Door Base Cabinets 94 Base Corner Cabinets 95 Lazy Susan Base Cabinets 96 Super Susan Base Cabinets 97 Microwave Base Cabinets 98	Trim 175 Base Moulding 177 Crown Moulding 176 Cove Moulding & Toe Kick 178 Classic & Mission Valances 179 Scalloped, Straight & Arched Valances 180 Filler Strips 181 Inside Corner Filler Strips 182
Cabinet Height Dimensions	Base Cabinets 87 Base Island Cabinets 93 Butt Door Base Cabinets 94 Base Corner Cabinets 95 Lazy Susan Base Cabinets 96 Super Susan Base Cabinets 97 Microwave Base Cabinets 98 Waste & Recycling Base Cabinets 99	Trim 175 Base Moulding 177 Crown Moulding 176 Cove Moulding & Toe Kick 178 Classic & Mission Valances 179 Scalloped, Straight & Arched Valances 180 Filler Strips 181 Inside Corner Filler Strips 182 Fluted Filler Strips 183
Cabinet Height Dimensions 26 Cabinet Height Dimensions 27 Price Accessories Guide 28 Price Options Calculator 29 Door Options Price Guide 30 Box Modifications 30 Modification Price Guide 31 Helpful Ordering Information 32	Base Cabinets	Trim 175 Base Moulding 177 Crown Moulding 176 Cove Moulding & Toe Kick 178 Classic & Mission Valances 179 Scalloped, Straight & Arched Valances 180 Filler Strips 181 Inside Corner Filler Strips 182 Fluted Filler Strips 183 Fluted Angle Filler Strips 184
Cabinet Height Dimensions	Base Cabinets 87 Base Island Cabinets 93 Butt Door Base Cabinets 94 Base Corner Cabinets 95 Lazy Susan Base Cabinets 96 Super Susan Base Cabinets 97 Microwave Base Cabinets 98 Waste & Recycling Base Cabinets 99 Drawer Base Cabinets 100	Trim 175 Base Moulding 177 Crown Moulding 176 Cove Moulding & Toe Kick 178 Classic & Mission Valances 179 Scalloped, Straight & Arched Valances 180 Filler Strips 181 Inside Corner Filler Strips 182 Fluted Filler Strips 183 Fluted Angle Filler Strips 184 End Skins 185
Cabinet Height Dimensions 26 Cabinet Height Dimensions 27 Price Accessories Guide 28 Price Options Calculator 29 Door Options Price Guide 30 Box Modifications 30 Modification Price Guide 31 Helpful Ordering Information 32 Wall Cabinets	Base Cabinets	Trim 175 Base Moulding 177 Crown Moulding 176 Cove Moulding & Toe Kick 178 Classic & Mission Valances 179 Scalloped, Straight & Arched Valances 180 Filler Strips 181 Inside Corner Filler Strips 182 Fluted Filler Strips 183 Fluted Angle Filler Strips 184 End Skins 185 Matching End Panels 186
Cabinet Height Dimensions .26 Cabinet Height Dimensions .27 Price Accessories Guide .28 Price Options Calculator .29 Door Options Price Guide .30 Box Modifications .30 Modification Price Guide .31 Helpful Ordering Information .32 Wall Cabinets 12" - 15" High Wall Cabinets .34	Base Cabinets	Trim 175 Base Moulding 177 Crown Moulding 176 Cove Moulding & Toe Kick 178 Classic & Mission Valances 179 Scalloped, Straight & Arched Valances 180 Filler Strips 181 Inside Corner Filler Strips 182 Fluted Filler Strips 183 Fluted Angle Filler Strips 184 End Skins 185 Matching End Panels 186 End Panels 187
Cabinet Height Dimensions .26 Cabinet Height Dimensions .27 Price Accessories Guide .28 Price Options Calculator .29 Door Options Price Guide .30 Box Modifications .30 Modification Price Guide .31 Helpful Ordering Information .32 Wall Cabinets .34 18" High Wall Cabinets .34 18" High Wall Cabinets .36	Base Cabinets 87 Base Island Cabinets 93 Butt Door Base Cabinets 94 Base Corner Cabinets 95 Lazy Susan Base Cabinets 96 Super Susan Base Cabinets 97 Microwave Base Cabinets 98 Waste & Recycling Base Cabinets 99 Drawer Base Cabinets 100 Pantry & Spice Pullout Base Cabinets 104 Wine Storage Base Cabinets 105 Blind Corner Base Cabinets 106 Angled Base Cabinets 108 Sink Fronts 110	Trim 175 Base Moulding 177 Crown Moulding 176 Cove Moulding & Toe Kick 178 Classic & Mission Valances 179 Scalloped, Straight & Arched Valances 180 Filler Strips 181 Inside Corner Filler Strips 182 Fluted Filler Strips 183 Fluted Angle Filler Strips 184 End Skins 185 Matching End Panels 186 End Panels 187 Vanity End Panels & Skins 188
Cabinet Height Dimensions .26 Cabinet Height Dimensions .27 Price Accessories Guide .28 Price Options Calculator .29 Door Options Price Guide .30 Box Modifications .30 Modification Price Guide .31 Helpful Ordering Information .32 Wall Cabinets .34 18" High Wall Cabinets .36 18" High Butt Door Wall Cabinets .37	Base Cabinets 87 Base Island Cabinets 93 Butt Door Base Cabinets 94 Base Corner Cabinets 95 Lazy Susan Base Cabinets 96 Super Susan Base Cabinets 97 Microwave Base Cabinets 98 Waste & Recycling Base Cabinets 99 Drawer Base Cabinets 100 Pantry & Spice Pullout Base Cabinets 104 Wine Storage Base Cabinets 105 Blind Corner Base Cabinets 106 Angled Base Cabinets 108 Sink Fronts 110 Sink Fronts 111	Trim 175 Base Moulding 177 Crown Moulding 176 Cove Moulding & Toe Kick 178 Classic & Mission Valances 179 Scalloped, Straight & Arched Valances 180 Filler Strips 181 Inside Corner Filler Strips 182 Fluted Filler Strips 183 Fluted Angle Filler Strips 184 End Skins 185 Matching End Panels 186 End Panels 187 Vanity End Panels & Skins 188 Vanity End Panels 189
Cabinet Height Dimensions .26 Cabinet Height Dimensions .27 Price Accessories Guide .28 Price Options Calculator .29 Door Options Price Guide .30 Box Modifications .30 Modification Price Guide .31 Helpful Ordering Information .32 Wall Cabinets .34 18" High Wall Cabinets .36 18" High Butt Door Wall Cabinets .37 24" Deep Refridgerator Wall Cabinets .37	Base Cabinets 87 Base Island Cabinets 93 Butt Door Base Cabinets 94 Base Corner Cabinets 95 Lazy Susan Base Cabinets 96 Super Susan Base Cabinets 97 Microwave Base Cabinets 98 Waste & Recycling Base Cabinets 99 Drawer Base Cabinets 100 Pantry & Spice Pullout Base Cabinets 104 Wine Storage Base Cabinets 105 Blind Corner Base Cabinets 106 Angled Base Cabinets 108 Sink Fronts 110 Sink Fronts 111 Corner Sink Fronts 112	Trim 175 Base Moulding 177 Crown Moulding 176 Cove Moulding & Toe Kick 178 Classic & Mission Valances 179 Scalloped, Straight & Arched Valances 180 Filler Strips 181 Inside Corner Filler Strips 182 Fluted Filler Strips 183 Fluted Angle Filler Strips 184 End Skins 185 Matching End Panels 186 End Panels 187 Vanity End Panels & Skins 188 Vanity End Panels 189 Appliance End Panels & Corbels 190
Cabinet Height Dimensions .26 Cabinet Height Dimensions .27 Price Accessories Guide .28 Price Options Calculator .29 Door Options Price Guide .30 Box Modifications .30 Modification Price Guide .31 Helpful Ordering Information .32 Wall Cabinets 12" - 15" High Wall Cabinets .34 18" High Wall Cabinets .36 18" High Butt Door Wall Cabinets .37 24" Deep Refridgerator Wall Cabinets .37 24" High Wall Cabinets .38	Base Cabinets 87 Base Island Cabinets 93 Butt Door Base Cabinets 94 Base Corner Cabinets 95 Lazy Susan Base Cabinets 96 Super Susan Base Cabinets 97 Microwave Base Cabinets 98 Waste & Recycling Base Cabinets 99 Drawer Base Cabinets 100 Pantry & Spice Pullout Base Cabinets 105 Blind Corner Base Cabinets 105 Blind Corner Base Cabinets 106 Angled Base Cabinets 110 Sink Fronts 110 Sink Fronts 111 Corner Sink Fronts 112 Sink & Range Base Cabinets 113	Trim 175 Base Moulding 177 Crown Moulding 176 Cove Moulding & Toe Kick 178 Classic & Mission Valances 179 Scalloped, Straight & Arched Valances 180 Filler Strips 181 Inside Corner Filler Strips 182 Fluted Filler Strips 183 Fluted Angle Filler Strips 184 End Skins 185 Matching End Panels 186 End Panels 187 Vanity End Panels & Skins 188 Vanity End Panels 189
Cabinet Height Dimensions .26 Cabinet Height Dimensions .27 Price Accessories Guide .28 Price Options Calculator .29 Door Options Price Guide .30 Box Modifications .30 Modification Price Guide .31 Helpful Ordering Information .32 Wall Cabinets .34 18" High Wall Cabinets .36 18" High Butt Door Wall Cabinets .37 24" Deep Refridgerator Wall Cabinets .37 24" High Wall Cabinets .38 24" Butt Door Wall Cabinets .38	Base Cabinets 87 Base Island Cabinets 93 Butt Door Base Cabinets 94 Base Corner Cabinets 95 Lazy Susan Base Cabinets 96 Super Susan Base Cabinets 97 Microwave Base Cabinets 98 Waste & Recycling Base Cabinets 99 Drawer Base Cabinets 100 Pantry & Spice Pullout Base Cabinets 104 Wine Storage Base Cabinets 105 Blind Corner Base Cabinets 106 Angled Base Cabinets 108 Sink Fronts 110 Sink Fronts 111 Corner Sink Fronts 112 Sink & Range Base Cabinets 113 Farm Sink Base 114	Trim 175 Base Moulding 177 Crown Moulding 176 Cove Moulding & Toe Kick 178 Classic & Mission Valances 179 Scalloped, Straight & Arched Valances 180 Filler Strips 181 Inside Corner Filler Strips 182 Fluted Filler Strips 183 Fluted Angle Filler Strips 184 End Skins 185 Matching End Panels 186 End Panels 187 Vanity End Panels & Skins 188 Vanity End Panels 189 Appliance End Panels & Corbels 190 Plywood Sheets & Toe Kicks 191
Cabinet Height Dimensions .26 Cabinet Height Dimensions .27 Price Accessories Guide .28 Price Options Calculator .29 Door Options Price Guide .30 Box Modifications .30 Modification Price Guide .31 Helpful Ordering Information .32 Wall Cabinets 12" - 15" High Wall Cabinets .34 18" High Wall Cabinets .37 24" Deep Refridgerator Wall Cabinets .37 24" High Wall Cabinets .38 24" Butt Door Wall Cabinets .39 24" Deep Refridgerator Wall Cabinets .39	Base Cabinets 87 Base Island Cabinets 93 Butt Door Base Cabinets 94 Base Corner Cabinets 95 Lazy Susan Base Cabinets 96 Super Susan Base Cabinets 97 Microwave Base Cabinets 98 Waste & Recycling Base Cabinets 99 Drawer Base Cabinets 100 Pantry & Spice Pullout Base Cabinets 104 Wine Storage Base Cabinets 105 Blind Corner Base Cabinets 106 Angled Base Cabinets 108 Sink Fronts 110 Sink Fronts 111 Corner Sink Fronts 112 Sink & Range Base Cabinets 113 Farm Sink Base 114 Corner Sink Cabinets 115	Trim 175 Base Moulding 177 Crown Moulding 176 Cove Moulding & Toe Kick 178 Classic & Mission Valances 179 Scalloped, Straight & Arched Valances 180 Filler Strips 181 Inside Corner Filler Strips 182 Fluted Filler Strips 183 Fluted Angle Filler Strips 184 End Skins 185 Matching End Panels 186 End Panels 187 Vanity End Panels & Skins 188 Vanity End Panels 189 Appliance End Panels & Corbels 190 Plywood Sheets & Toe Kicks 191
Cabinet Height Dimensions .26 Cabinet Height Dimensions .27 Price Accessories Guide .28 Price Options Calculator .29 Door Options Price Guide .30 Box Modifications .30 Modification Price Guide .31 Helpful Ordering Information .32 Wall Cabinets 12" - 15" High Wall Cabinets .34 18" High Wall Cabinets .37 24" Deep Refridgerator Wall Cabinets .37 24" Butt Door Wall Cabinets .38 24" Butt Door Wall Cabinets .39 24" Deep Refridgerator Wall Cabinets .39 30" Wall Cabinets .40	Base Cabinets 87 Base Island Cabinets 93 Butt Door Base Cabinets 94 Base Corner Cabinets 95 Lazy Susan Base Cabinets 96 Super Susan Base Cabinets 97 Microwave Base Cabinets 98 Waste & Recycling Base Cabinets 99 Drawer Base Cabinets 100 Pantry & Spice Pullout Base Cabinets 104 Wine Storage Base Cabinets 105 Blind Corner Base Cabinets 106 Angled Base Cabinets 108 Sink Fronts 110 Sink Fronts 111 Corner Sink Fronts 112 Sink & Range Base Cabinets 113 Farm Sink Base 114	Trim 175 Base Moulding 177 Crown Moulding 176 Cove Moulding & Toe Kick 178 Classic & Mission Valances 179 Scalloped, Straight & Arched Valances 180 Filler Strips 181 Inside Corner Filler Strips 182 Fluted Filler Strips 183 Fluted Angle Filler Strips 184 End Skins 185 Matching End Panels 186 End Panels 187 Vanity End Panels & Skins 188 Vanity End Panels 189 Appliance End Panels & Corbels 190 Plywood Sheets & Toe Kicks 191
Cabinet Height Dimensions 26 Cabinet Height Dimensions 27 Price Accessories Guide 28 Price Options Calculator 29 Door Options Price Guide 30 Box Modifications 30 Modification Price Guide 31 Helpful Ordering Information 32 Wall Cabinets 12" - 15" High Wall Cabinets 34 18" High Wall Cabinets 36 18" High Butt Door Wall Cabinets 37 24" Deep Refridgerator Wall Cabinets 38 24" Butt Door Wall Cabinets 39 24" Deep Refridgerator Wall Cabinets 39 30" Wall Cabinets 40 30" High Wall Cabinets 41	Base Cabinets 87 Base Island Cabinets 93 Butt Door Base Cabinets 94 Base Corner Cabinets 95 Lazy Susan Base Cabinets 96 Super Susan Base Cabinets 97 Microwave Base Cabinets 98 Waste & Recycling Base Cabinets 99 Drawer Base Cabinets 100 Pantry & Spice Pullout Base Cabinets 105 Blind Corner Base Cabinets 105 Blind Corner Base Cabinets 106 Angled Base Cabinets 108 Sink Fronts 110 Sink Fronts 111 Corner Sink Fronts 112 Sink & Range Base Cabinets 113 Farm Sink Base 114 Corner Sink Cabinets 115 Oven Cabinets 116	Trim 175 Base Moulding 177 Crown Moulding 176 Cove Moulding & Toe Kick 178 Classic & Mission Valances 179 Scalloped, Straight & Arched Valances 180 Filler Strips 181 Inside Corner Filler Strips 182 Fluted Filler Strips 183 Fluted Angle Filler Strips 184 End Skins 185 Matching End Panels 186 End Panels 187 Vanity End Panels & Skins 188 Vanity End Panels 189 Appliance End Panels & Corbels 190 Plywood Sheets & Toe Kicks 191
Cabinet Height Dimensions 26 Cabinet Height Dimensions 27 Price Accessories Guide 28 Price Options Calculator 29 Door Options Price Guide 30 Box Modifications 30 Modification Price Guide 31 Helpful Ordering Information 32 Wall Cabinets 12" - 15" High Wall Cabinets 34 18" High Wall Cabinets 36 18" High Butt Door Wall Cabinets 37 24" Deep Refridgerator Wall Cabinets 38 24" Deep Refridgerator Wall Cabinets 39 24" Deep Refridgerator Wall Cabinets 39 24" Deep Refridgerator Wall Cabinets 39 30" Wall Cabinets 40 30" High Wall Cabinets 41 30" Wall Cabinets with Drawer 44	Base Cabinets 87 Base Island Cabinets 93 Butt Door Base Cabinets 94 Base Corner Cabinets 95 Lazy Susan Base Cabinets 96 Super Susan Base Cabinets 97 Microwave Base Cabinets 98 Waste & Recycling Base Cabinets 99 Drawer Base Cabinets 100 Pantry & Spice Pullout Base Cabinets 104 Wine Storage Base Cabinets 105 Blind Corner Base Cabinets 106 Angled Base Cabinets 108 Sink Fronts 110 Sink Fronts 111 Corner Sink Fronts 112 Sink & Range Base Cabinets 113 Farm Sink Base 114 Corner Sink Cabinets 115	Trim 175 Base Moulding 177 Crown Moulding 176 Cove Moulding & Toe Kick 178 Classic & Mission Valances 179 Scalloped, Straight & Arched Valances 180 Filler Strips 181 Inside Corner Filler Strips 182 Fluted Filler Strips 183 Fluted Angle Filler Strips 184 End Skins 185 Matching End Panels 186 End Panels 187 Vanity End Panels & Skins 188 Vanity End Panels 189 Appliance End Panels & Corbels 190 Plywood Sheets & Toe Kicks 191 Factory Finishing Factory Finishing 192
Cabinet Height Dimensions 26 Cabinet Height Dimensions 27 Price Accessories Guide 28 Price Options Calculator 29 Door Options Price Guide 30 Box Modifications 30 Modification Price Guide 31 Helpful Ordering Information 32 Wall Cabinets 12" - 15" High Wall Cabinets 34 18" High Wall Cabinets 36 18" High Butt Door Wall Cabinets 37 24" Deep Refridgerator Wall Cabinets 37 24" Deep Refridgerator Wall Cabinets 39 24" Deep Refridgerator Wall Cabinets 39 24" Deep Refridgerator Wall Cabinets 40 30" Wall Cabinets 41 30" Wall Cabinets 41 30" Wall Cabinets with Drawer 44 30" Island Wall Cabinets 45	Base Cabinets 87 Base Island Cabinets 93 Butt Door Base Cabinets 94 Base Corner Cabinets 95 Lazy Susan Base Cabinets 96 Super Susan Base Cabinets 97 Microwave Base Cabinets 98 Waste & Recycling Base Cabinets 99 Drawer Base Cabinets 100 Pantry & Spice Pullout Base Cabinets 105 Blind Corner Base Cabinets 105 Blind Corner Base Cabinets 106 Angled Base Cabinets 108 Sink Fronts 110 Sink Fronts 111 Corner Sink Fronts 112 Sink & Range Base Cabinets 113 Farm Sink Base 114 Corner Sink Cabinets 115 Oven Cabinets 116	Trim 175 Base Moulding 177 Crown Moulding 176 Cove Moulding & Toe Kick 178 Classic & Mission Valances 179 Scalloped, Straight & Arched Valances 180 Filler Strips 181 Inside Corner Filler Strips 182 Fluted Filler Strips 183 Fluted Angle Filler Strips 184 End Skins 185 Matching End Panels 186 End Panels 187 Vanity End Panels & Skins 188 Vanity End Panels 189 Appliance End Panels & Corbels 190 Plywood Sheets & Toe Kicks 191
Cabinet Height Dimensions 26 Cabinet Height Dimensions 27 Price Accessories Guide 28 Price Options Calculator 29 Door Options Price Guide 30 Box Modifications 30 Modification Price Guide 31 Helpful Ordering Information 32 Wall Cabinets 12" - 15" High Wall Cabinets 34 18" High Wall Cabinets 36 18" High Butt Door Wall Cabinets 37 24" Deep Refridgerator Wall Cabinets 38 24" Butt Door Wall Cabinets 39 30" Wall Cabinets 40 30" High Wall Cabinets 41 30" Wall Cabinets 41 30" Wall Cabinets with Drawer 44 30" High Wall Blind Corner Cabinets 46	Base Cabinets 87 Base Island Cabinets 93 Butt Door Base Cabinets 94 Base Corner Cabinets 95 Lazy Susan Base Cabinets 96 Super Susan Base Cabinets 97 Microwave Base Cabinets 98 Waste & Recycling Base Cabinets 99 Drawer Base Cabinets 100 Pantry & Spice Pullout Base Cabinets 105 Blind Corner Base Cabinets 105 Blind Corner Base Cabinets 106 Angled Base Cabinets 108 Sink Fronts 110 Sink Fronts 111 Corner Sink Fronts 112 Sink & Range Base Cabinets 113 Farm Sink Base 114 Corner Sink Cabinets 115 Oven Cabinets 116	Trim 175 Base Moulding 177 Crown Moulding 176 Cove Moulding & Toe Kick 178 Classic & Mission Valances 179 Scalloped, Straight & Arched Valances 180 Filler Strips 181 Inside Corner Filler Strips 182 Fluted Filler Strips 183 Fluted Angle Filler Strips 184 End Skins 185 Matching End Panels 186 End Panels 187 Vanity End Panels & Skins 188 Vanity End Panels 189 Appliance End Panels & Corbels 190 Plywood Sheets & Toe Kicks 191 Factory Finishing Factory Finishing Product Orders
Cabinet Height Dimensions 26 Cabinet Height Dimensions 27 Price Accessories Guide 28 Price Options Calculator 29 Door Options Price Guide 30 Box Modifications 30 Modification Price Guide 31 Helpful Ordering Information 32 Wall Cabinets 12" - 15" High Wall Cabinets 34 18" High Wall Cabinets 36 18" High Butt Door Wall Cabinets 37 24" Deep Refridgerator Wall Cabinets 37 24" Deep Refridgerator Wall Cabinets 39 24" Deep Refridgerator Wall Cabinets 39 24" Deep Refridgerator Wall Cabinets 40 30" Wall Cabinets 41 30" Wall Cabinets 41 30" Wall Cabinets with Drawer 44 30" Island Wall Cabinets 45	Base Cabinets 87 Base Island Cabinets 93 Butt Door Base Cabinets 94 Base Corner Cabinets 95 Lazy Susan Base Cabinets 96 Super Susan Base Cabinets 97 Microwave Base Cabinets 98 Waste & Recycling Base Cabinets 99 Drawer Base Cabinets 100 Pantry & Spice Pullout Base Cabinets 104 Wine Storage Base Cabinets 105 Blind Corner Base Cabinets 106 Angled Base Cabinets 108 Sink Fronts 110 Sink Fronts 111 Corner Sink Fronts 112 Sink & Range Base Cabinets 113 Farm Sink Base 114 Corner Sink Cabinets 115 Oven Cabinets 116 Utility & Pantry Cabinets Pantries with Pullouts 118	Trim 175 Base Moulding 177 Crown Moulding 176 Cove Moulding & Toe Kick 178 Classic & Mission Valances 179 Scalloped, Straight & Arched Valances 180 Filler Strips 181 Inside Corner Filler Strips 182 Fluted Filler Strips 183 Fluted Angle Filler Strips 184 End Skins 185 Matching End Panels 186 End Panels 187 Vanity End Panels & Skins 188 Vanity End Panels 189 Appliance End Panels & Corbels 190 Plywood Sheets & Toe Kicks 191 Factory Finishing Factory Finishing 192

Accessory Cabinets

Details make the kitchen functional 131

Appliance Garages & Tilt-Out Drawers . 133

Horizontal & Verticle Wine Racks............ 134 Stemware Holders & Plate Racks........... 135

Apothecary Drawers & Desk Drawers... 136

Wooden Hood 137

 30" High Wall Corner Cabinets
 50

 30" High Wall Lazy Susan Cabinets
 51

 36" High Wall Cabinets with Drawer
 52

 36" High Wall Cabinets with Drawer
 52

36" High Wall Cabinets53

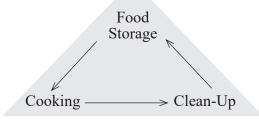
36" High Stacked Door Wall Cabinets54

36" High Wall Cabinets55

36" Blind Wall Cabinets......59

36" High Wall Lazy Susan Cabinets60

Make your Kitchen Work for You



Food Storage:

Refrigerator Freezer

Pantry

It is recommend that your food storage is as close to the kitchen entry as possible for efficient unpacking and less distance to lug heavy groceries.

Cooking:

Range

Ovens

Cookware

Your cooking components should be near each other; by having your cookware close at hand to your range & oven you save time in meal prep.

Clean Up:

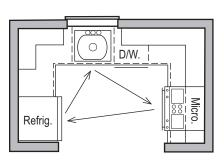
Sink

Dishwasher

Dish Storage

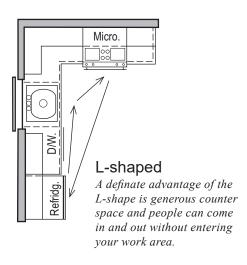
Place your dishwasher near your sink and disposal, then dirty dishes can be tackled easily.

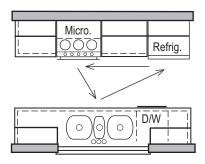
Some Common Kitchen Layouts



U-shaped

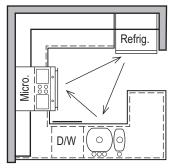
If you could use more space consider a U-shape. It is perfect for one or more cooks.





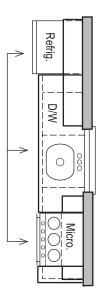
Galley

A galley is an efficient workspace for a single cook.



G-shaped

A modification of the U-shape, the G adds more cabinets and a potential fourth wall.



Single Wall

A single wall layout is a necessity in smaller homes and apartments where space is limited.

- Make a sketch of your room; mark all doors, windows, electrical outlets and permanent fixtures.
- Measure in inches not feet.
- Measure openings: doors and windows from the outside trim edge.
- Indicate which way the doors swing.
- Once you have accurate measurements transfer it to grid paper.

Walls

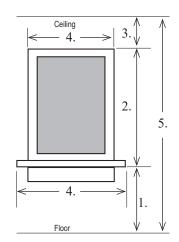
- 1. Measure the full length of the wall from the left corner out.
- 2. Measure segments: From the left measure to the outer edge of the first opening (door or window).
- 3. Measure across the opening from outside trim edge to outside trim edge.
- 4. Measure from the outside trim edge of that opening to the next opening or the end of the wall.

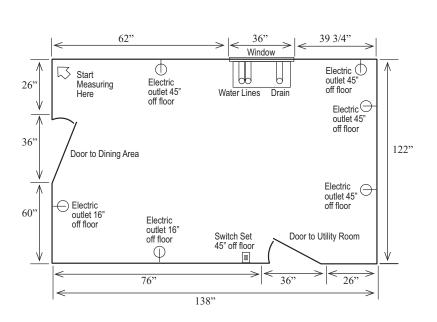
Windows:

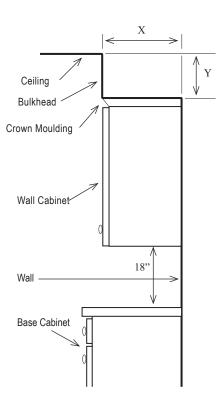
- 1. Measure from floor to window sill.
- 2. Measure from window sill to top of window.
- 3. Measure from top of the window to ceiling
- 4. Measure the width of the window.

Details:

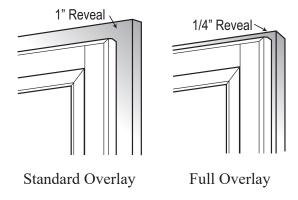
- 1. Make a list of all kitchen appliances
- Measure the width, height and depth of all relevant appliances.
- Measure construction details such as bulkheads, crown mouldings etc.







Door Hinges & Door Overlays



Note: Cabinet face frame rails and stiles are 1 1/2" wide.

<u>Cope and stick construction</u>: the joints are machined to interlock with a tongue and grove, glued, clamped and pin nailed during assembly.

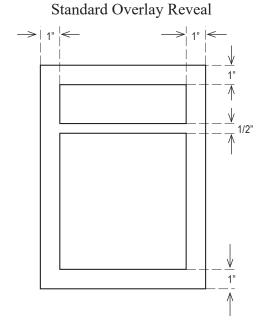
<u>Mitered door construction</u>: has a 45 degree angle joint that is glued, clamped and secured with metal fasteners.

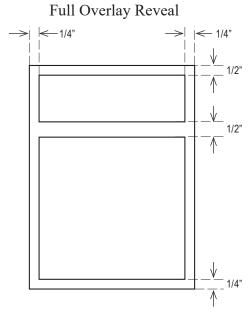
The panels are floating panels held in place with rubber spacing balls to absorb any expansion and contraction and keep the panel in place. All of our raised panels and frames are solid wood; flat panels are plywood.



European fully concealed, six-way adjustable hinges

Optional soft close hinge. (SC)





Overlay Options	Hinge Type Options	Drawer Glide Options
Standard 1/2"	European (EU)	Full Extension (F)
Full 1 1/4"	Euro Soft Close (SC)	Undermount Soft Close (SC)

Drawer Construction

The drawer boxes are English dovetailed on all four corners, 1/4" plywood bottom panel is glued in place and blind nailed to create a strong square drawer box that will endure the test of time. Drawer face is attached to the front of the box using four panhead screws.



Optional Drawer 5/8" Thick Dovetailed Poplar Wood Drawer Box

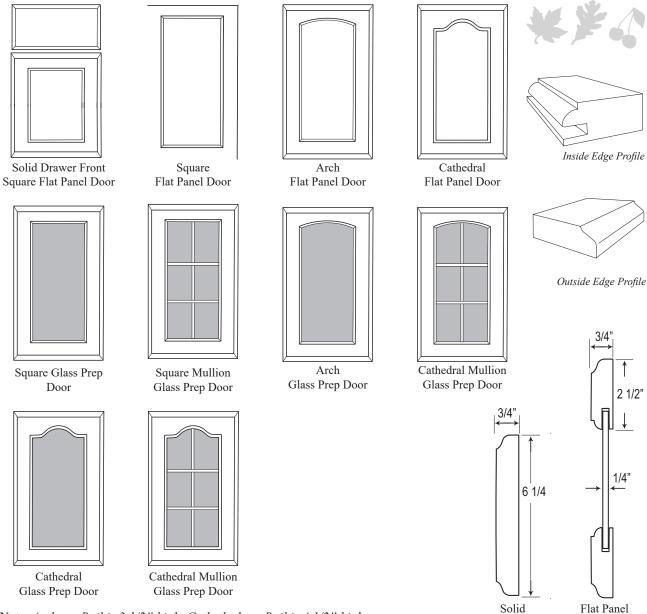


Standard Drawer 5/8" Thick Dovetail Maple Wood Drawer Box



Glide Option (F)
Full Extension Ballbearing Glide





Note: Arch top Rail is 3 1/2" high. Cathedral top Rail is 4 1/2" high.

Name	Door Style	Door Options	Glass Options	Overlay Options	Hinge Options	Drawer Front	Drawer Glide Options
Winthrop	Flat Panel Cope & Stick	Square	Glass Prep	1/2" Standard	European (EU)	Solid	Full Extension (F)
		Arch	Mullions (M)	1 1/4" Full	European Soft Close (SC)		Soft Close Undermount (S)

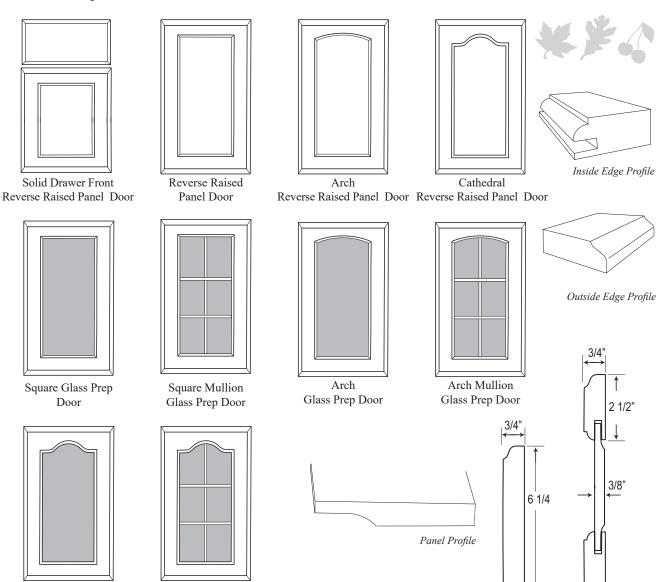
Cathedral

Drawer Front

Door

Door Style: Windsor (Pricing Level 2)

Reversed Raised Panel



Cathedral Glass Prep Door		Glass Prep Door	Glass Prep Door		h top Rail is 3 1. athedral top Rai 4 1/2" hi		Reversed Raised Panel Door	
Name	Door Style	Door Options	Glass Options	Overlay Options	Hinge Options	Drawer Front	Drawer Glide Options	

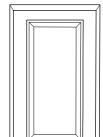
Windsor	Reverse Raised Panel	Square	Glass Prep	1/2" Standard	European	Solid	Full Extension (F)
	Cope & Stick	Arch	Mullions	1 1/4" Full	European Soft Close		Undermount Soft Close (S)

Cathedral

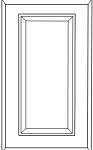
Cathedral Mullion

Cathedral

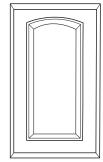
Raised Panel (Pricing Level 2)



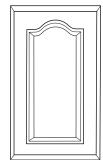
Solid Drawer Front Raised Panel Door



Raised Panel Door

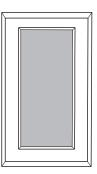


Arch Raised Panel Door

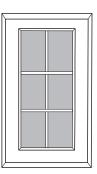


Door Style: Lynfield

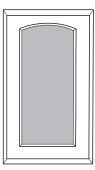
Cathedral Raised Panel Door



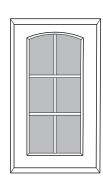
Square Glass Prep Door



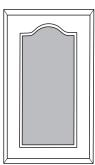
Square Mullion Glass Prep Door



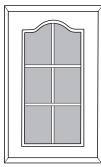
Arch Glass Prep Door



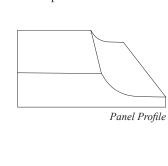
Arch Mullion Glass Prep Door



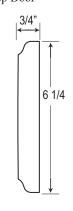
Cathedral Glass Prep Door



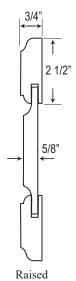
Cathedral Mullion Glass Prep Door



Note: Arch top Rail is 3 1/2" high. Cathedral top Rail is 4 1/2" high.



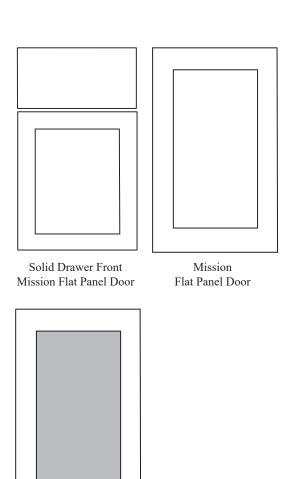
Solid Drawer Front

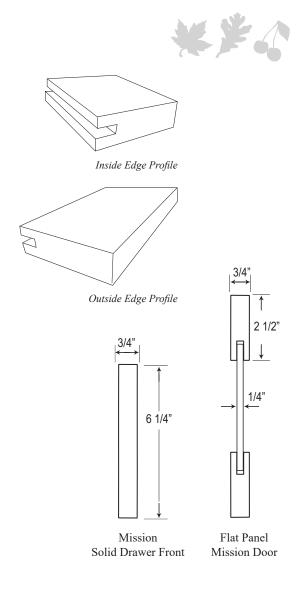


Panel Door

Name	Door Style	Door Options	Glass Options	Overlay Options	Hinge Options	Drawer Front	Drawer Glide Options
Lynfield	Raised Panel	Square	Glass Prep	1/2" Standard	European	Solid	Full Extension (F)
	Cope & Stick	Arch	Mullions	1 1/4" Full	European Soft Close (SC)		Undermount Soft Close (S)

Cathedral

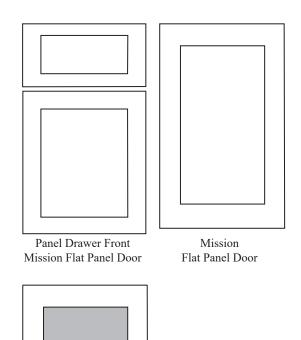


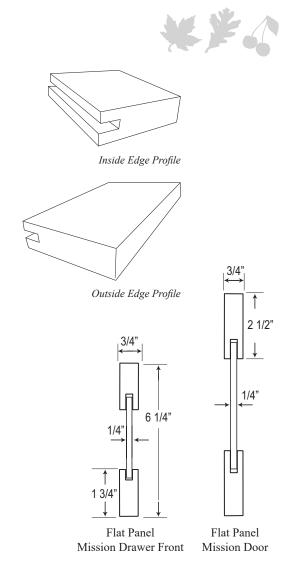


Name	Door Style	Door Options	Glass Options	Overlay Options	Hinge Options	Drawer Front	Drawer Glide Options
Cameron	Mission Cope & Stick	Square	Glass Prep	1/2" Standard	European	Solid	Full Extension (F)
				1 1/4" Full	European Soft Close (SC)		Undermount Soft Close (S)

Mission

Glass Prep Door

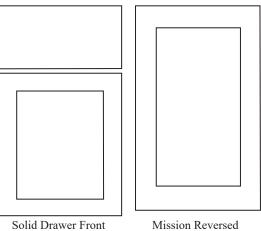




Name	Door Style	Door Options	Glass Options	Overlay Options	Hinge Options	Drawer Front	Drawer Glide Options
Middleton	Mission Cope & Stick 2 1/2"	Square	Glass Prep	1/2" Standard	European	Panel	Full Extension (F)
				1 1/4" Full	European Soft Close (SC)		Undermount Soft Close (S)

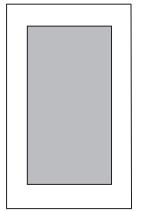
Mission Glass Prep Door

Flat Panel (Pricing Level 2)

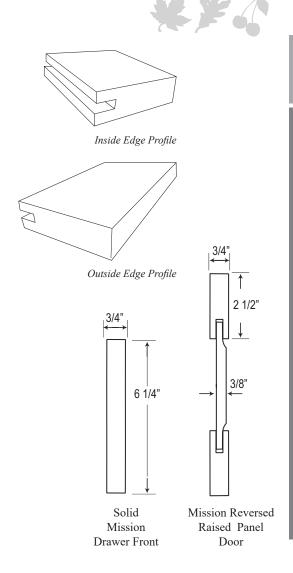


Mission Reversed Raised Panel Door

Mission Reversed Raised Panel Door

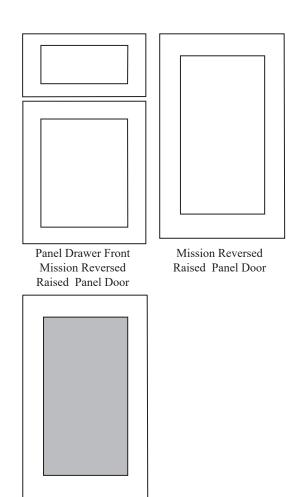


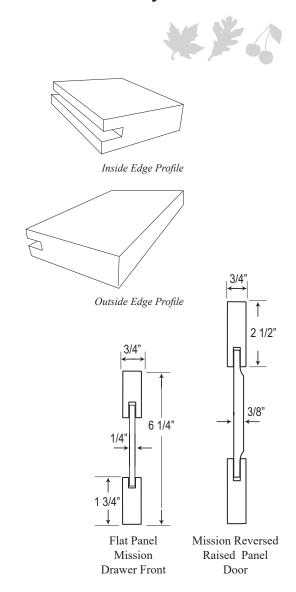
Mission Glass Prep Door



Door Style: Saybrook

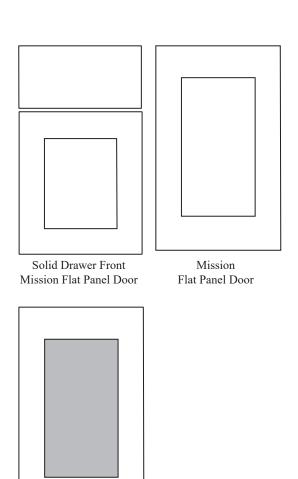
Name	Door Style	Door Options	Glass Options	Overlay Options	Hinge Options	Drawer Front	Drawer Glide Options
Saybrook	Mission Cope & Stick 2 1/2"	Square	Glass Prep	1/2" Standard	European	Solid	Full Extension (F)
				1 1/4" Full	European Soft Close (SC)		Undermount Soft Close (S)

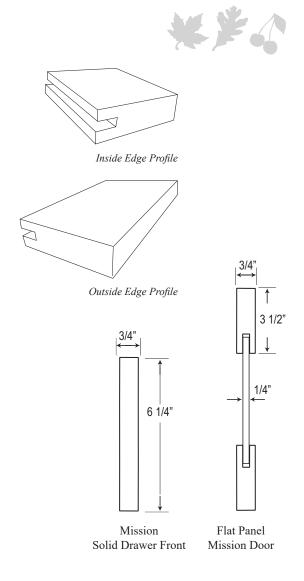




Name	Door Style	Door Options	Glass Options	Overlay Options	Hinge Options	Drawer Front	Drawer Glide Options
Stratton	Mission Cope & Stick 3 1/2"	Square	Glass Prep	1/2" Standard	European	Panel	Full Extension (F)
				1 1/4" Full	European Soft Close (SC)		Undermount Soft Close (S)

Mission Glass Prep Door

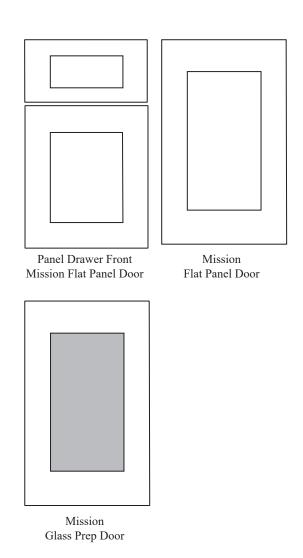


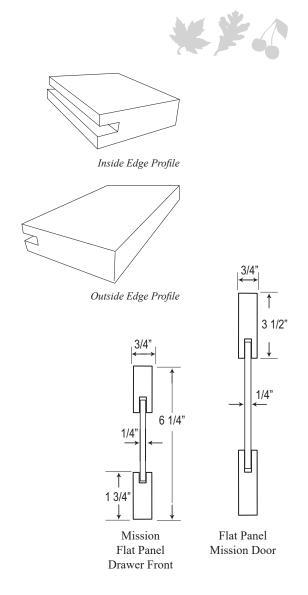


Name	Door Style	Door Options	Glass Options	Overlay Options	Hinge Options	Drawer Front	Drawer Glide Options
Berkshire	Mission Cope & Stick 3 1/2"	Square	Glass Prep	1/2" Standard	European	Solid	Full Extension (F)
				1 1/4" Full	European Soft Close (SC)		Undermount Soft Close (S)

Mission

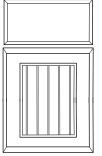
Glass Prep Door



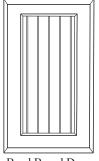


Name	Door Style	Door Options	Glass Options	Overlay Options	Hinge Options	Drawer Front	Drawer Glide Options
Newton	Mission Cope & Stick 3 1/2"	Square	Glass Prep	1/2" Standard	European	Panel	Full Extension (F)
				1 1/4" Full	European Soft Close (SC)		Undermount Soft Close (S)

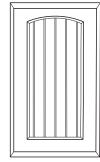
Bead Board (Pricing Level 3)




Solid Drawer Front Bead Board Door



Bead Board Door



Arch Bead Board Door

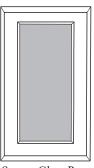


Door Style: Dartmouth


Cathedral Bead Board Door



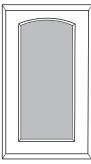
Inside Edge Profile



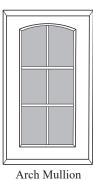
Square Glass Prep Door



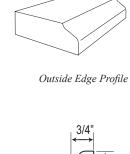
Square Mullion Glass Prep Door

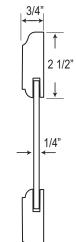


Arch Glass Prep Door



Arch Mullion Glass Prep Door





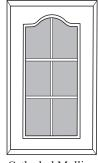
6 1/4

Solid Drawer Front

Flat Panel Door

\	$\overline{}$			
	Ш			
V	$\overline{}$			
Cathodral				

Cathedral Glass Prep Door



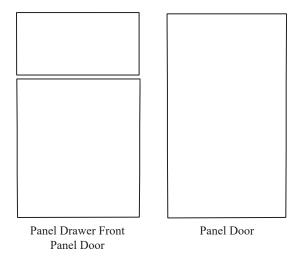
Cathedral Mullion Glass Prep Door

Note: Arch top Rail is 3 1/2" high. Cathedral top Rail is 4 1/2" high.

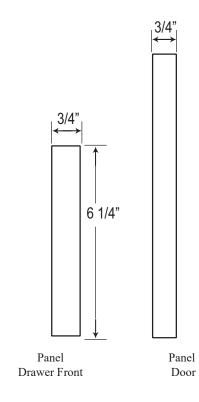
Name	Door Style	Door Options	Glass Options	Overlay Options	Hinge Options	Drawer Front	Drawer Glide Options
Dartmouth	Beadboard Square	Square	Glass Prep	1/2" Standard	European	Solid	Full Extension (F)
	Cope & Stick	Arch	Mullions	1 1/4" Full	European Soft Close (SC)		Undermount Soft Close (S)

Cathedral





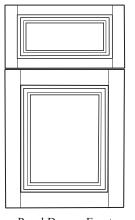
NOTE: Veneer Core Plywood and MDF Core Doors are a stable material that minimize potential quality issues related to solid wood plank doors.




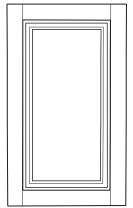
Name	Door Style	Door Options	Overlay Options	Hinge Options	Drawer Front	Drawer Glide Options
Albany	Panel Door	Square	1/2" Standard	European	Panel	Full Extension (F)
			1 1/4" Full	European Soft Close (SC)		Undermount Soft Close (S)

Door Style: Claremont (Pricing Level 5)

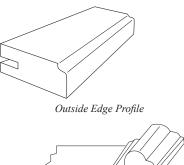
Flat Panel

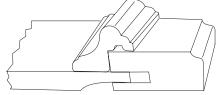




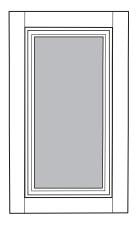


Flat Panel Door

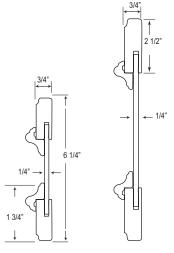




Inside Edge Profile



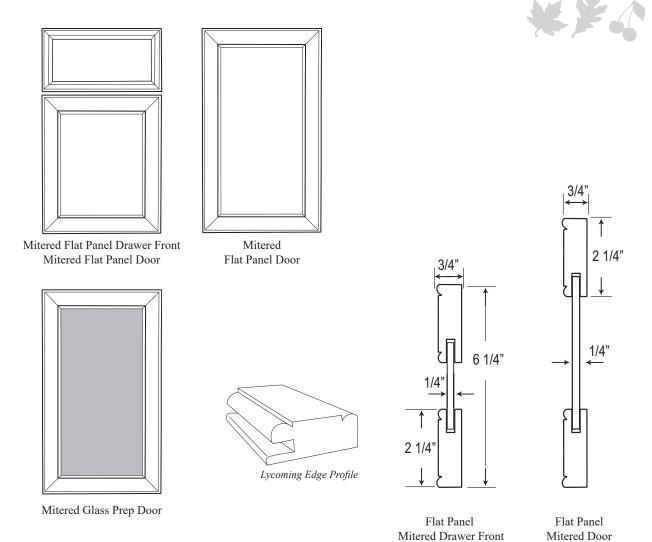
Glass Prep Door



Flat Panel Applied Moulding Drawer Front

Flat Panel Applied Moulding Door

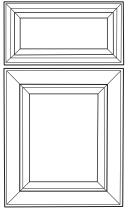
Name	Door Style	Door Options	Glass Options	Overlay Options	Hinge Options	Drawer Front	Drawer Glide Options
Claremont	Flat Panel	Square	Glass Prep	1/2" Standard	European	Flat Panel	Full Extension (F)
				1 1/4" Full	European Soft Close (SC)		Undermount Soft Close (S)



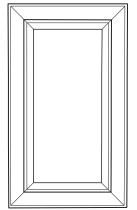
Name	Door Style	Door Options	Glass Options	Overlay Options	Hinge Options	Drawer Front	Drawer Glide Options
Lycoming	Flat Panel Mitered	Square	Glass Prep	1/2" Standard	European	Flat Panel Mitered	Full Extension (F)
				1 1/4" Full	European Soft Close (SC)		Undermount Soft Close (S)

Flat Panel (Pricing Level 5)

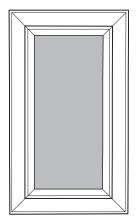
Door Style: Rockport



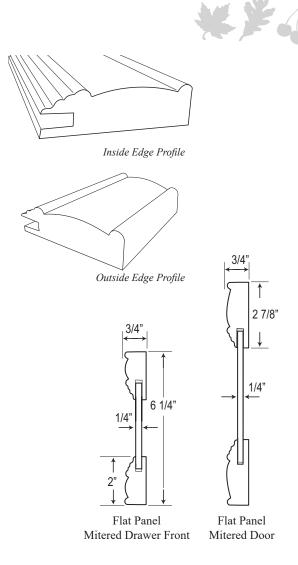




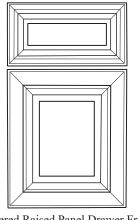
Mitered Flat Panel Door




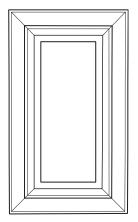
Mitered Glass Door



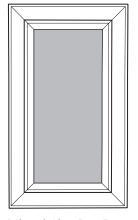
Name	Door Style	Door Options	Glass Options	Overlay Options	Hinge Options	Drawer Front	Drawer Glide Options
Rockport	Flat Panel Mitered	Straight	Glass Prep	1/2" Standard	European	Flat Panel Mitered	Full Extension (F)
				1 1/4" Full	European Soft Close (SC)		Undermount Soft Close (S)



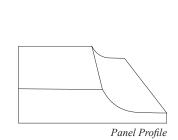




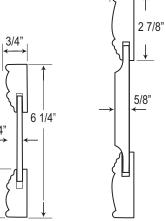
Mitered Raided Panel Door



Mitered Glass Prep Door



Flat Panel
Mitered Drawer Front



Raised Panel

Mitered Door

Drawer Glide Glass Overlay Drawer Name Door Style **Door Options** Hinge Options Options Options Options Flat Raised Panel 1/2" Bellingham Square Panel Full Extension (F) Glass Prep European Miter Standard Miter European 1 1/4" Undermount Soft Close Soft Close (S) Full (SC)

Door Style Pricing Summary

Pricing Levels are Based on All Wood Aw



Cabinet Grade, Maple wood with stain finish.

Door Style/Name	Door/Drawer Front Description	Pricing Level
Cameron	Flat Panel Mission Door / Solid Drawer Front	1
Winthrop	Flat Panel Cope and Stick Door / Solid Drawer front	1
Albany	Veneer Core Plywood/ Door and Drawer Front	2
Lynfield	Raised Panel Door / Solid Drawer Front	2
Saybrook	Reversed Raised Panel Mission Door / Solid Drawer Front	2
Berkshire	Flat Panel Mission 3 1/2" Rail & Stile Door / Solid Drawer Front	3
Middleton	Flat Panel Mission Door / Flat Panel Drawer Front	3
Windsor	Reversed Raised Panel Door / Solid Drawer Front	2
Dartmouth	Beadboard Door / Solid Drawer Front	3
Newton	Flat Panel Mission / Door and Drawer Front	4
Stratton	Reversed Raised Panel Door / Drawer Front	4
Bellingham	Raised Panel Miter Door / Raised Panel Miter Drawer Front	5
Claremont	Flat Panel Applied Moulding Door and Drawer Front	5
Lycoming	Flat Panel Miter Door / Flat Panel Miter Drawer Front	5
Rockport	Flat Panel Miter Door / Flat Panel Miter Drawer Front	5

Option:	Pricing Variable		
Cabinet			
Full Overlay	No Change		
Same Species Interior	Add 30%		
Finished Side Wall Cabinet	\$80		
Finished Side Base Cabinet	\$128		
Finished Side Tall Cabinet	\$360		
Add Pull-Out Tray	\$192		
Wood			
Maple Wood	No Change		
Oak Wood	No Change		
Cherry Wood	+12%		
Finish			
Unfinished	-15%		
Stain	No Change		
Stain with Glaze	Add 15%		
Paint	Add 10%		
Paint with Glaze	Add 20%		

Paint with Rubbed Edges	Add 20%
Option:	Pricing Variable
Door	
Glass Prep Doors Same Species Interior	+35%
Glass Prep Mullion Door	\$164 per door
Arch Door	\$26 per door
Cathedral Door	\$26 per door
Glide	
Full Ext. Ball Bearing Glides (F)	-\$40.00 per drawer
Soft Close Undermount Glides (S)	No Change
Poplar Drawer Box	-\$20.00 per drawer
Maple Drawer Box	No Change

NOTE: NOT Available Arches, and Cathedrals

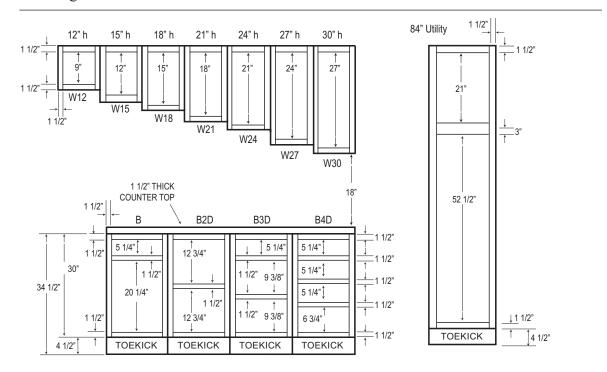
on the following door styles:

 \bullet Albany • Middleton • Bellingham • Newton • Bershire • Rockport • Cameron • Saybrook • Claremont • Stratton • Lycoming

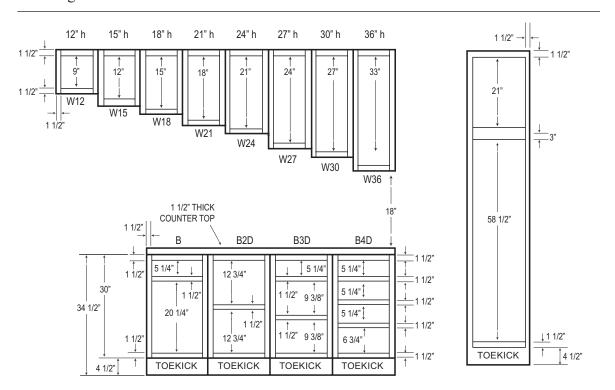
See door style options on pages 10-24. Hardwood Kitchens, LLC reserves the right to change prices at our discretion with or without notice.

Cabinet Height Dimensions

84" Height Dimensions



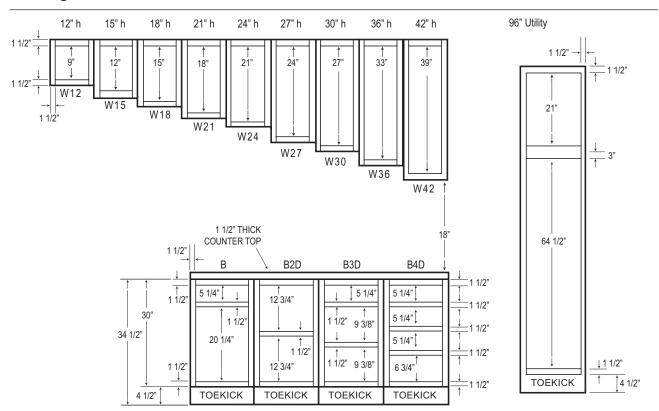
90" Height Dimensions

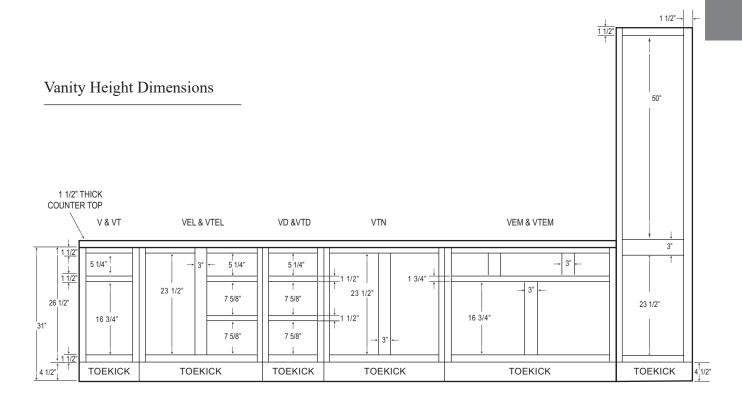


27

Cabinet Height Dimensions

96" Height Dimensions





28

Accessories

Addition		
Silverware Divider		
24"W x 6"H x 12"D (.SD1)	\$92	
30"W x 6"H x 12"D (.SD2)	\$101	
Spice Racks and Shelves		
Rack 24"W x 6"H x 12"D (.SR1)	\$160	
Rack 30"W x 6"H x 12"D (.SR2)	\$165	
Shelf 15"W x 24 1/4"H x 3 1/8"D (.SS1)	\$177	
Shelf 18"W x 24 1/4"H x 3 1/8"D (.SS2)	\$204	
Shelf 21"W x 24 1/4"H x 3 1/8"D (.SS3)	\$211	
Tilt-Out Tray		
10"-20" W (.T01)	\$130	
20 1/16 - 35" W (.TO2)	\$180	
Towel Rack (.TR)	\$76	
Wire Basket (.WB)	\$99	
Drawer Hardware	(per set)	
Full extension ball bearing glide		-\$40
Soft Close Undermount glides		No Change
Poplar Drawer Box		-\$20
Maple Drawer Box		No Change

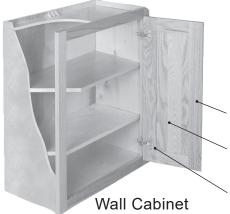
Hardwood Kitchens, LLC reserves the right to change prices at our discretion with or without notice.

NOTE: Prices shown are per cabinet, per drawer, or per door.

Price Options Calculator

NOTE. Trices shown are per cubiner, per arawer, or per abor.	- 1	_
Cabinets		
Full Overlay	No Change	Pricing Levels
Same Species Interior	Add 30%	are Based on
Finished Side Wall Cabinet	\$80	All Wood
Finished Side Base Cabinet	\$128	Cabinet Grade,
Finished Side Tall Cabinet	\$360	Maple wood with stain finish.
Add Pull-Out Tray	\$182	otalii iiiioii.
Finish		
Unfinished	-15%	
Stain	No Change	NOTE:
Stain with Glaze	Add 15%	NOT Available
Paint	Add 10%	Arches, and
Paint with Glaze	Add 20%	Cathedrals
Paint with Rubbed Edges	Add 20%	on the following
Wood		door styles:
Maple Wood	No Change	• Albany • Bellingham
Oak Wood	No Change	• Bershire
Cherry Wood	Add 12%	• Cameron
Door		• Claremont
Glass Prep Doors with Finished Interior	Add 35%	LycomingMiddleton
Add Mullion to Glass Prep Door	\$164.00 per door	• Newton
Arch Door	\$26.00 per door	• Rockport
Cathedral Door	\$26.00 per door	• Saybrook
Soft Close Door	\$20.00 per door	• Stratton
Glide		See door style options on pages
Full Ext. Ball Bearing Glides	-\$40 per drawer	10-24.
Soft Close Undermount Glides	No Change	Hardwood Vitaliana II C
Poplar Drawer Box	-\$20 per drawer	Kitchens, LLC reserves the right
Maple Drawer Box	No Change	to change prices at our discretion
CADINET DETAILS		at our aiscretion with or without notice.

CABINET DETAILS



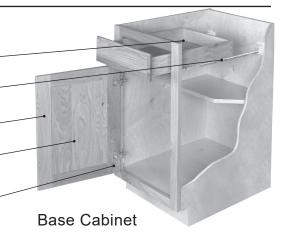
Solid wood four corner English dovetail drawer boxes

Soft close undermount drawer glides

Solid wood door frames

Solid wood raised panels and 1/4" plywood flat panels

Self closing 6-way adjustable concealed hinges



NOTE: Cabinet <u>Prices</u> on the following pages in this guide; apply

Options Price Guide

Options:	
Arch Top Door Profile	Add \$26 per door panel to cabinet price.
Cathedral Top Door Profile	Add \$26 per door panel to cabinet price.

"Pull-out Tray (per installed pull-out tray) Add \$192 to cabinet price. Available for 27", 30", 33", and 36" Base Cabinets with No Center Style"

"Include .PO to end of model number for installed pull-out trays, specify number of pull-out trays desired."

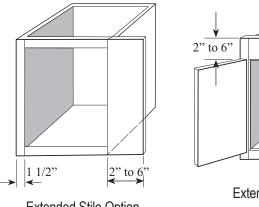
Add a Drawer with Drawer Front	Add \$320
Doors or Drawer Fronts Loose	Add 5% to cabinet price.
Change 1/2 Shelf to Full Shelf	Add \$48 to cabinet price.
Glass Prep Doors	No Change
Glass Prep Doors add Mullions (per door)	Add \$164.00

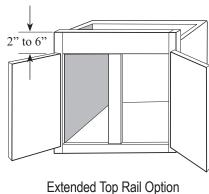
Add .M to end of model number to add mullions to glass prep doors.

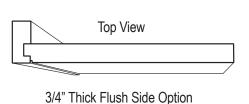
NOTE: NOT Available

Arches, and Cathedrals on the following door styles: • Albany • Bellingham • Bershire • Cameron • Claremont • Lycoming • Middleton • Newton • Rockport • Saybrook • Stratton. See door style options on pages 10-24. Hardwood Kitchens, LLC reserves the right to change prices at our discretion with or without notice.

Box Modifications







Extended Stile Option

Option	Add %
Extended Stile	10%
Extended Top Rail	10%
3/4" Thick Flush Sides	10%

Modification Price Guide



Pricing Levels are Based on All Wood Cabinet Grade, Maple wood with a stain finish.

Thomg Levels are based on All Wood Cabillet	Grade, maple wood with a stain innsh.
Modifications:	
Increase cabinet height:	Add 20% to the cabinet price up to 6 inches. Add 30% to the cabinet price from 6 to 12 inches.
Increase cabinet width:	Add 20% to the cabinet price up to 6 inches. Add 30% to the cabinet price from 6 to 12 inches.
Increase cabinet depth:	Add 30% to the cabinet price, up to 6 inches. Add 50% to the cabinet price, 6 to 12 inches.
Decrease cabinet height:	Add 5% to cabinet price.
Decrease cabinet width:	Add 5% to cabinet price.
Decrease cabinet depth:	Add 5% to cabinet price.
Finished sides on	
Wall Cabinets:	Add \$80.00
Base & Vanity Cabinets:	Add \$128.00
Utility, Pantry, & Oven Cabinets:	Add \$360.00

Remove center stile:	Add 5% to cabinet price.
Base cabinets-full doors, no drawers:	Deduct 5% from cabinet price
Base cabinets-no doors, no drawers fronts:	Deduct 15% from cabinet price
Wall cabinets-no doors:	Deduct 10% from cabinet price
Add Pull-Out Tray:	Add \$192.00
Add a Drawer with a Drawer Front:	Add \$320.00

NOTE: Price % shown here are for reference only, the actual prices may vary. Hardwood Kitchens, LLC reserves the right to change prices at our discretion with or without notice.



Wall Cabinets

- Standard wall cabinets come in 12", 15", 18", 21", 24", 27", 30", 36" and 42" heights with a 12" or 15" depth.
- 12" 15" and 18" high wall cabinets have no interior shelves
- 21", 24", and 27" high wall cabinets have one adjustable shelf.
- 30" and 36" high cabinets have two adjustable shelves.
- 42" high cabinets have three adjustable shelves.
- Max. height for wall cabinets: 48"
- Smallest door size for Cathedral/ Arch doors is

9"w X 12"h

• Cabinets less than 12" wide have a solid door (raised, flat panel, cathedral and arch not available).

Vanity Cabinets

- Standard vanities are 31" high and 21" deep, have false drawer fronts, bottom shelf. Tall vanities are 34 1/2" high.
- Narrow vanities are 31" or 34 1/2" high and 18" deep, have false drawer fronts, one bottom shelf.
- Three drawer vanities are 31" or 34 1/2" high and 21" deep, have one 4" and two 6" drawers. (Hampshire is 21 3/4" deep because of base trim).
- Combination vanities are 31" or 34 1/2" high and 21" deep.
- Toe kick cutout: 4 1/2" high and 3" deep.

Base Cabinets

- Standard base cabinets are 34 1/2" high and 24" deep, have working drawers, one base shelf and one adjustable half-shelf.
- Sink bases have one base shelf and false drawer fronts.
- Sink fronts are fronts only, with a toe kick attached.
- Three-drawer base cabinets have one 4" and two 8" high drawers.
- Min. cabinet depth for drawers: 12"
- Cabinets less than 12" wide have a solid door (raised, flat panel, cathedral and arch not available).
- Toe kick cutout: 4 1/2" high and 3" deep.

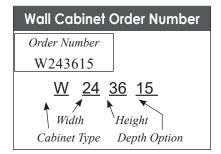
Helpful Ordering Information

Ordering Wall Cabinets

The first letters of cabinet model numbers refer to the group of cabinet-type ("W" for wall).

- The numbers after the letters refer to the width of the cabinet. In the example below, the "24" indicates that the actual width of the cabinet is 24".
- The second set of numbers refers to the cabinet height. In the example, the "36" indicates that the actual height of the cabinet is 36 inches.
- If the cabinet has a non-standard depth (standard depth is 12"), the next two digits reflect the depth. In the example, the "15" indicates that the actual depth of the cabinet is 15 inches. If a cabinet is the standard 12" depth, this number is not required.

• The letter following the height or the depth option is used for the wood species. "M" is the letter code for Maple, "K" is the letter code for Oak, "C" is the letter code for Cherry.



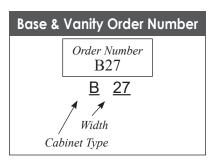
Ordering Base & Vanity Cabinets

Letters at the beginning of cabinet model numbers, such as "B", refer to the group of cabinet-type

("B" for Base, "V" for vanity, "BLS" Base Lazy Susan, etc.)

- The numbers after the letters refer to the width of the cabinet.
- In the order number example below, the "27" indicates that the actual width of the cabinet is 27".
- The letter following the width is used for the wood species.

• "M" is the letter code for Maple, "K" is the letter code for Oak, "C" is the letter code for Cherry.



Ordering Blind Cabinets

• For Blind Wall cabinets order 0"- 3" smaller than wall space as it can be pulled 0"-3" from the wall

	Wall Space	
	Min"	Max"
WBL24	24"	27"
WBL30	30"	33"
WBL36	36"	39"
WBL42	42"	45"
WBL48	48"	51"

Blind Wall Cabinets

• For Blind Base cabinets order 6"- 9" smaller than wall space as it can be pulled 6"-9" from the wall.

	Wall Space	
	Min"	Max"
BL27	33"	36"
BL30	36"	39"
BL33	39"	42"
BL36	42"	45"
BL42	48"	51"
BL48	54"	57"

Blind Base Cabinets